

# HepcoMotion<sup>®</sup>

# GFX HEPCO GUIDANCE SYSTEM FOR BECKHOFF XTS

0

C

0

0

)

HepcoMotion.com

#### Contents

#### Hepco Guidance Systems for Beckhoff XTS

Introduction	
GFX 1-Trak Lite System Composition	
GFX PRT2 System Composition	
Mover Options	
Defining System Requirements	
Bleed Lubrication	
Application Examples	
Technical Data	
GFX 1-Trak Lite Systems	7
GFX PRT2 Systems	
Ordering Details	
System and Component Specification	

#### Introduction


Linear motion experts HepcoMotion have worked with Beckhoff to develop specialised versions of the PRT2 and 1-Trak guidance systems to work with the Beckhoff XTS eXtended Transport System. This option meets the needs of higher duty XTS applications where motion profiles and long term durability requirements are particularly demanding.

The Beckhoff XTS eXtended Transport System uses linear motor technology to drive independently controlled movers around a track. This provides a solution for complex, high speed motion profiles up to 4m/s, without compromising positional accuracy.

The system integrates Hepco's patented 1-Trak guidance system and lightweight three bearing mover, providing the optimum mover path for Beckhoff's 180° motor modules. 1-Trak systems consist of a aluminium base plate with 1-Trak end segments and custom ground straight slides attached, providing rigidity and the highest level of accuracy and precision.

Hepco's PRT2 systems are compatible with motor module segment sizes 22.5° and 45°, offering solutions for larger applications. Based on Hepco's standard PRT2 range, track solutions can be configured into circular, oval and rectangular systems as standard, and can be supplied as complete factory assembled systems, semi-assembed track systems or components.

Stainless steel versions are available for all track solutions and can be adapted to suit customers' needs. Please contact Hepco for more information on specialist requirements.



#### **Features and Benefits**

Hardened V guidance maintains accuracy over long periods

- Low maintenance bleed lubrication system
- All systems available in stainless steel
- Available with food compatible grease

- Lightweight mover
- High rigidity
- Removable track section for easy maintenance

#### **GFX 1TL Systems**

system, including a patented curved track form, providing the optimum mover path for 180° motor modules. The track system is mounted on an aluminium baseplate along with a set of motor support brackets, or can be supplied as a kit of parts for custom installation. Its length is only limited by the number of motors and movers supported by a Beckhoff control system. Please see page 7 or contact Beckhoff for information on these limitations.

1-Trak Lite systems use a three bearing mover design. Movers are available in various bearing and length combinations, providing a range of load, moment and acceleration capabilities.



assembled, with Beckhoff motor modules, mover magnets and mover encoder flags, partially assembled, or as a kit of components.

for assembly at Hepco.

compatibility with Hepco's technical department.



# **GFX PRT2 System Composition**

#### **PRT2 Ring and Track Systems**




configured into oval or rectangular systems.

#### **PRT2 Ring Systems**



GFX PRT2 ring and track systems use four bearing fixed centre movers. Please see the PRT2 catalogue for more information on fixed centre carriages.





All Hepco guidance systems can be supplied fully assembled, with Beckhoff motor modules, mover magnets and mover encoder flags, partially assembled, or as a kit of components.

Customers should provide their own Beckhoff components for assembly at Hepco.

If you wish to re-use motors predating 2016, please check compatibility with Hepco's technical department.



# Additional Information

#### Mover Options

Various mover sizes and capabilities are available to suit XTS applications .Below is a list of the key parameters and how they vary with mover size and bearing type:

#### Three bearing 1-Trak Mover

- 25mm outer bearings
- Most compact mover
- Lowest mover mass
- Suitable for light
- moment loads
- Available in standard lengths: 52mm and 72mm

#### Four bearing PRT2 Mover

- All 25mm bearingsCompact high
- moment moverLow mover mass
- Suitable for medium
- moment loads
- 55mm long as standard



### **Defining System Requirements**

When specifying a HepcoMotion guidance system for Beckhoff XTS, the following factors are considered:

- Payload, fixture mass and position relative to mover
- Speed and acceleration profile of the application
- Duty cycle
- Precision requirement
- Required system life
- Machine size system length

#### **Bleed Lubrication**

Sufficient lubrication is essential for all Hepco guidance systems for Beckhoff XTS. All systems incorporate a bleed lubrication facility, which channels lubricant directly to the vee faces of the slide.

Lubricant is then distributed around the system by the movers. This process can be aided with lubricators mounted on movers (PRT2 systems only).

It is highly recommended that lubrication ports are situated approximately once every 3 metres of track. For more information on lubrication requirements, flow rates and food grade lubricants, please see the Hepco Guidance Systems for Beckhoff XTS - Lubrication Datasheet 01.

Please see the PRT2 catalogue page 52 for more information on bleed lubrication and positioning lubrication ports on a PRT2 track system.



- 34mm outer bearings
- Compact mover
- Low mover mass
- Suitable for medium moment loads
- Available in standard lengths: 70mm and 80mm
- All 34mm bearings
- Longer bearing life
- Lubricator option
- Suitable for heavier
- moment loads
- 85mm long as standard

- Orientation
- Additional process loads
- Servicing and maintenance requirements
- Required mover pitch
  - Environmental conditions (temperature, humidity, pollutants, variation etc.)



### **High Speed Lane Divider**

This example shows a vertically mounted, lightly loaded, high speed and high duty GFX 1-Trak system being used to sort randomly positioned items into two separate lanes.


- High rigidity solid steel base plate
- Positional repeatability
- Durable hardened guidance system
- Low maintenance integrated bleed lubrication
- Standard configuration



## **Double Sided System**

Two GFX 1-Trak systems manufactured with a single 'back to back' base provide a compact and accurate assembly.

- High rigidity solid steel back plate
- Excellent parallelism ground back plate
- Positional accuracy
- Compact
- Customisable designed to suit a specific application




# **Application Examples - Features and Benefits**

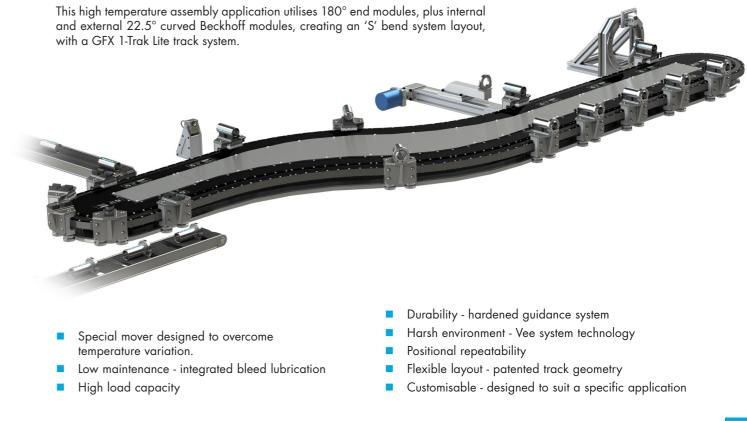
#### **Multi-Operation and Variable Speed Application**

The horizontally mounted system shown below comprises of a GFX PRT2 track system mounted on a customisable Hepco MCS support structure.

- Durability hardened guidance system
- High moment capacity for higher process forces
- Low maintenance integrated bleed lubrication



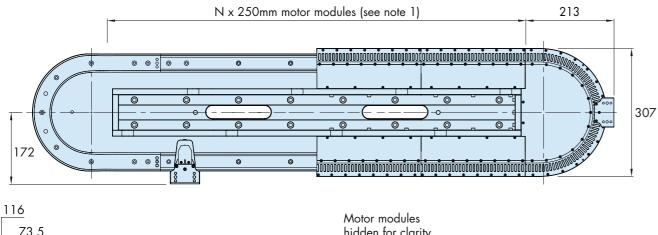
#### **Multidirectional Bend**

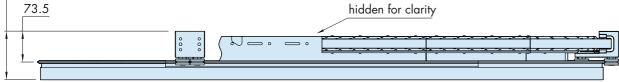


Machine integration - Hepco MCS support structure Precision ring and track technology (PRT2) Standard configuration

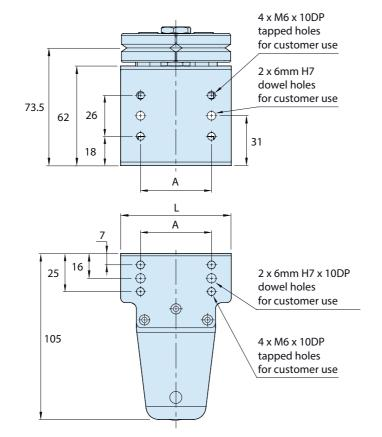
# **Technical Data - GFX 1-Trak Lite Systems**

GFX 1TL systems are comprised two 1-Trak end segments and ground GV3 or SL2 spacer slides. These can be supplied as a set of components or assembled to a solid aluminium baseplate. Assembled systems can be supplied with motor support structures and all the required fasteners for motor connection or fully assembled with Beckhoff XTS motors. External dimensions are shown below for more information please contact Hepco's technical department.



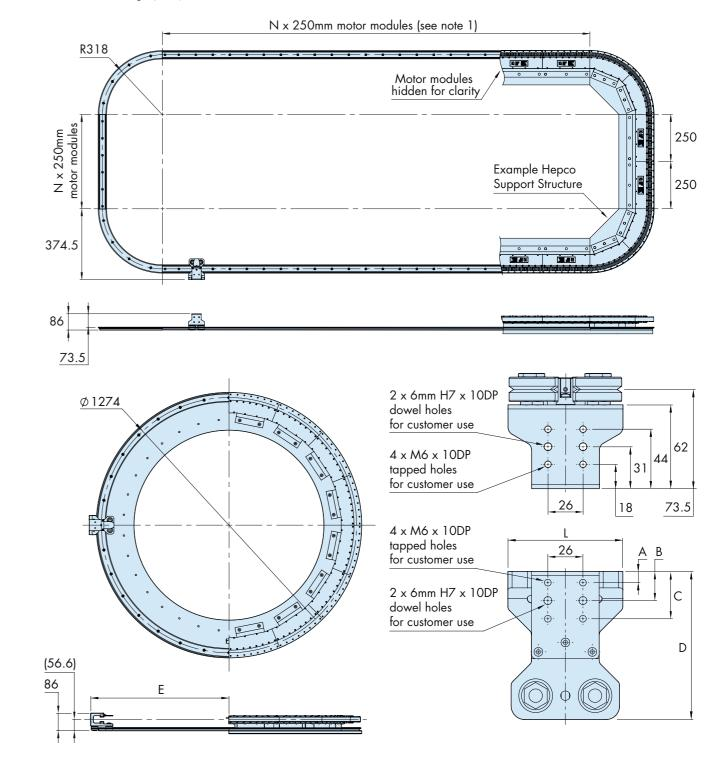


	Mover Part Number					
	GFX-1TC-C25	GFX-1TC-S25	GFX-1TC-C34	GFX-1TC-M34		
L	52	72	70	80		
Α	26	45	45	55		
Outer Bearing Diameter	25	25	34	34		
Typical Max Payload* <sup>2</sup>	0.5kg	1.5kg	4kg	5kg		
Mass* <sup>3</sup>	610g	680g	790g	820g		



# **Technical Data - GFX PRT2 Systems**

Guidance systems for Beckhoff XTS can also be supplied as PRT2 ring and track assemblies, which can be configured into oval, rectangular and circular systems. Motor modules are supplied in 45° or 22.5° segments. PRT2 systems require a four bearing fixed centre carriage (FCĆ) mover.



Mover Part Number	A	В	с	D*4	E	L	Bearing Diameter	Typical Payload* <sup>2</sup>	Mass* <sup>3</sup>
GFX-FCC-C25	7	18	29	100	681	55	25	0.5kg - 2kg	600g
GFX-FCC-M34	8	21	34	110	690.6	85	34	2kg - 10kg	950g

#### Notes:

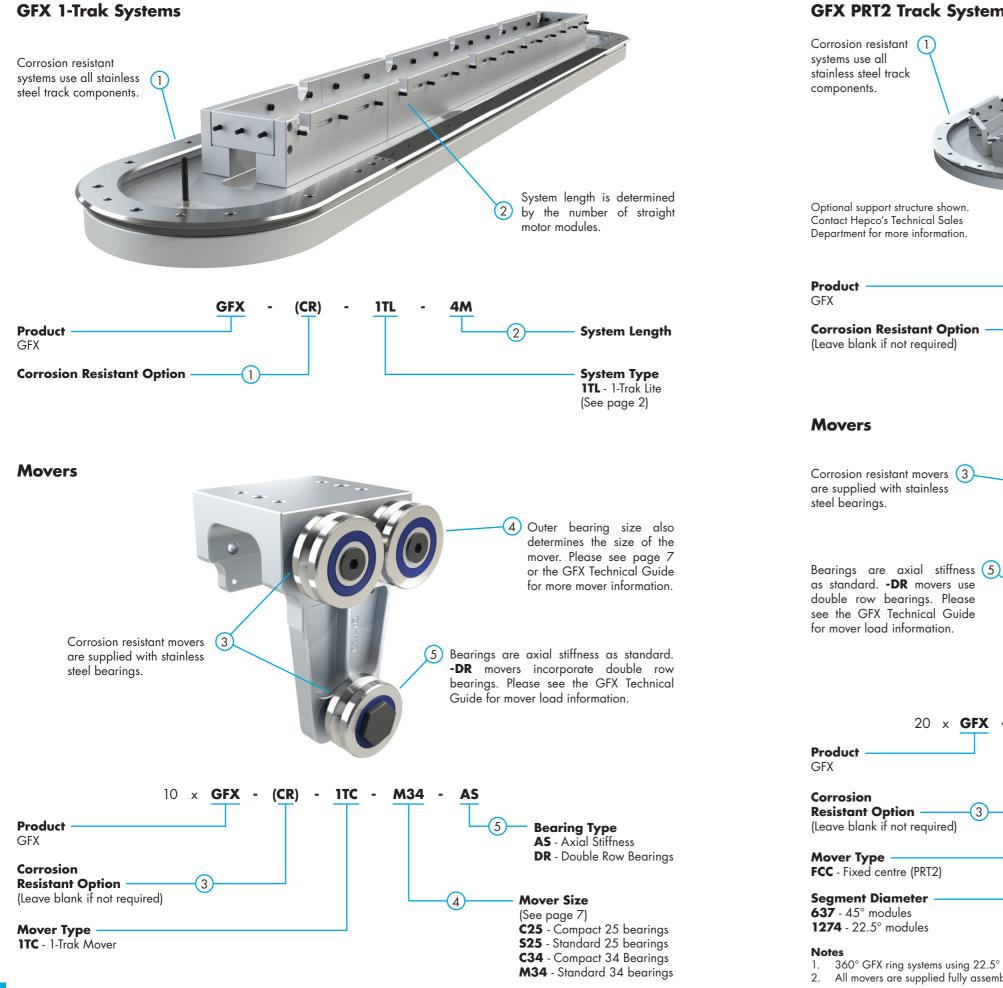
- and 100 movers.
- 2. Please contact Hepco's technical department for more information on mover load and moment capacity.
- Mass of movers includes Beckhoff magnet and encoder flag assembly. 3.
- 4. Size 25 and 34 mover profiles vary slightly, please see page 4 for a visual comparison.

- Notes: 1
  - GFX 1TL is restricted to the capacity of the Beckhoff motor control system which is at least 50 metres of total track length and 100 movers.
- 2. Please contact Hepco's technical department for more information on mover load and moment capacity.
- 3 Mass of movers includes Beckhoff magnet and encoder flag assembly. 4

See page 9 for system designations.

1. GFX PRT2 system length is restricted to the capacity of the Beckhoff motor control system, which is in excess of 50 metres of total track length

# System and Component Specification - GFX 1-Trak Systems



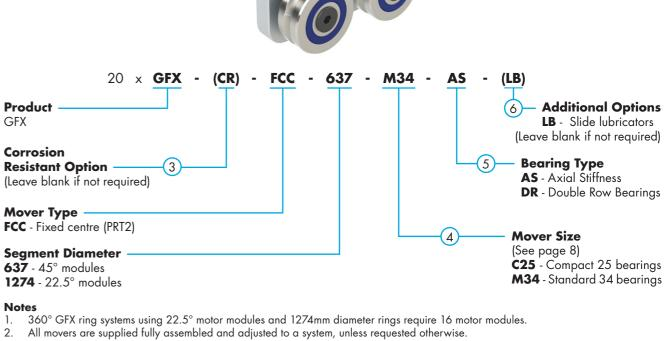
## System and Component Specification - GFX PRT2 Systems

GFX

-

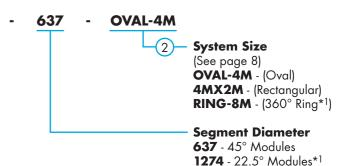
(CR)

#### **GFX PRT2 Track Systems**



\* • • • •

(2) System length is determined by the number of straight motor modules.





Outer bearing size also determines the size of the mover. Please see page 8 or the GFX Technical Guide for more mover information.

Fixed centre movers (FCC) can be supplied with slide lubricators. One lubricator is supplied per carriage on alternating sides of the carriage to minimise friction.



HepcoMotion<sup>®</sup> Lower Moor Business Park Tiverton Way, Tiverton Devon, England, EX16 6TG

Tel: +44 (0)1884 257000 +44 (0)1884 243500 Fax: E-mail: sales@hepcomotion.com

CATALOGUE No. GFX Hepco Guidance System for Beckhoff XTS 05 UK © 2020 Hepco Slide Systems Ltd. Reproduction in whole or part without prior authorisation from Hepco is prohibited. Although every effort has been made to ensure the accuracy of the information in this cata-logue, Hepco cannot accept liability for any omissions or errors. Hepco reserves the right to make alterations to the product resulting from technical developments. Many Hepco products are protected by: Patents, Copyright, Design Right or Registered Design. Infringement is strictly prohibited and may be challenged in law. The Customer's attention is drawn to the following clouse in Hepco's conditions of sale: 'It shall be the Customer's sole responsibility to ensure that goods supplied by Hepco will be suitable or fit for any particular application or purpose of the Customer, whether or not such application or purpose is known to Hepco. The Customer will be solely responsible for any errors in, or omissions from, any specifications or the Customer provides. Hepco will not be obliged to verify whether any such specifications or information are correct or sufficient for any application or purpose.' Hepco's full conditions of sale are available on request and will apply to all quotations and contracts for the supply of items detailed in this catalogue. HepcoMotion is the trading name of Hepco Slide Systems Ltd.

